

# LINEAR HIGH BAY ETH SERIES

# **Product Description**

Etherium LED Linear High Bay Fixtures offers premium quality performance and technology. Ideal for one-to-one replacements for conventional HID, T8 or T5 fluorescent fixture. The revolutionary high efficacy light output (up to 154 LPW) will reduce overall operating costs, improving efficiency and maintenance costs.

Catalog No	
Project	
Date	
Prenared By	













# FEATURES 2ft 4ft 80w/110w/165w 165w/225w/325w 4000K / 5000K Efficacy up to 154 LPW 7 Year Warranty 0 - 10V Dimming Rated Life 75,000 hours Operating Temperature -20°C to 40°C







### **Construction & Installation**

Proprietary design and construction to with stand the most strenuous operating environments. Boasting a poly-carbonate diffuser for food safe environments with a rolled allumnium edge creating a low-profile design for easy shipping and handling. Comes with various mounting options including V-hooks, chains, pendant and surface mounts. Pendent and surface provided upon requests.

### **Electrical & Operations**

Luminaire comes with a premium class 2 driver, standard  $120-277V\ 50/60hz$  with an option for high voltage (277-480V) Equipped with 0-10V dimming capability. Can operate in temperatures -20°C to 40°C.

### **Applications**

A wide variety of utility applications including warehouses, manufacturing plants, gymnasiums, and commercial industrial specifically designed for high ceilings applications.

### Certification

UL Listed. All components have UL certification. UL Class 2. Driver: SCP, OTP, OVP protection, FCC Part 15 Class B, UL8750 Class 2. DLC Premium

### Warranty

7 year warranty with a 75,000 hour rated L70. See warranty documentation for more detail information

### ORDERING INFORMATION

Example: ETH-B05-165W-H-5000K


Nomenclature	Series	Form Factor	Wattage		Voltage	Color Temp	
ETH	В	05	165W		н	5000K	
ETH = Etherium	B = Linear High Bay Series	01,02 = 2ft	80W = 80W	225W = 225W	H = 120-277V	4000K = 4000K	
		03,05 = 2FT	110W = 110W	325W = 325W	HV = 277-480V	5000K = 5000K	
		07,08,09 = 4FT	165W =165W				
		10, 11 = 4FT		-			

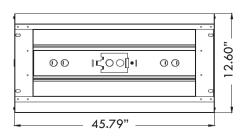
<sup>\*\*\*</sup>Specifications and Dimensions subject to change without notice\*\*\*

### **SPECIFICATION** PERFORMANCE SUMMARY 120-277V / 277-480V Input Voltage Input Frequency 50/60 Hz Wattage See Performance table See Performance Table Lumens Efficacy >154 LPW 80+ **CRI** CCT 4000K / 5000K Beam Angle 110 Degree Rated Life 75,000 Hr L70 >72,000 Hr **Power Factor** >0.9 THD <15% **Dimming** 0-10V -20°C to 40°C Operating Temp.

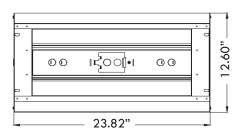
# DIMENSIONS

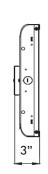
# 4ft 165W / 225W





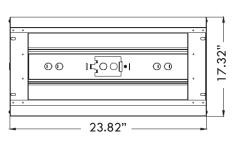
# 2ft 80W / 110W



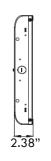


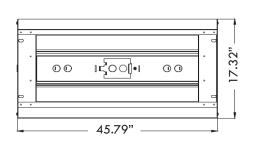
## 2ft 165W





# 4ft 325W





CARTON DIMENSIONS AND WEIGHT					
Model	Carton	Weight	PCS/BOX		
2ft 80W / 110W	25.39" x 15.9" x 15.15"	38.62 LBS	4pcs		
2ft 165W	25.39" x 15.9" x 19.88"	46.20 LBS	4pcs		
4ft 165W / 225W	47.44" x 8.2" x 15.15"	33 LBS	2pcs		
4ft 325W	47.44" x 8.2" x 19.88"	45.77 LBS	2pcs		

<sup>\*\*\*</sup>Specifications and Dimensions subject to change without notice\*\*\*

# MOTION SENSOR

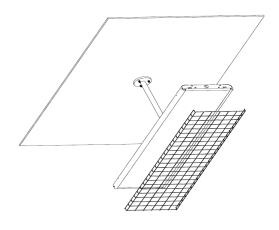
421-OSFHU-ITW

000-OSFLO-00W





# PENDENT MOUNT & WIRE GUARD



ACCESORIES				
motion sensors				
Model No.	Description			
421-OSFHU-ITW	Occupancy Sensor			
000-OSFLO-00W	Offset Adapter			
WIRE GUARD				
Accessory	Size			
2ft Wire Guard (80W & 110W)	23.8" x 13.2" x1.02"			
2ft Wire Guard (165W)	23.8" x 17.56" x 1.02"			
4ft Wire Guard (165W & 225W)	45.79" x 13.22" x 1.02"			
4ft Wire Guard (325W)	45.79" x 17.56" x 1.02"			
MOUNTING OPTIONS				
Pendent Mount				
Surface Mount				

PERFO	PERFORMANCE DETAILS						
			4000K		5000K		
Form Factor	Catalog No.	Rated Wattage	Tested Wattage	Total Lumens	Efficacy LPW	Total Lu- mens	Efficacy LPW
2ft	ETH-B02-80W-H	80W	80.6W	12139 lm	150.4 LPW	12264 lm	151.5 LPW
2ft	ETH-B03-110W-H	110W	110.8W	16815 lm	1 <i>5</i> 1. <i>7</i> LPW	16943 lm	152.9 LPW
2ft	ETH-B05-165W-H	165W	166W	25123 lm	151.1 LPW	25295 lm	1 <i>52</i> .3 LPW
4ft	ETH-B08-165W-H	165W	165.8W	24915 lm	150.2 LPW	25174 lm	151.4 LPW
4ft	ETH-B09-225W-H	225W	225.9W	34297 lm	1 <i>5</i> 1. <i>7</i> LPW	34564 lm	152.9 LPW
4ft	ETH-B11-325W-H	325W	326.2W	49372 lm	151.2 LPW	49753 lm	152.5 LPW
2ft	ETH-B01-110W-HV	110W	111.3W	17051 lm	153.2 LPW	17215 lm	1 <i>54</i> .5 LPW
4ft	ETH-B07-225W-HV	225W	225.8W	34541 lm	152.9 LPW	34825 lm	1 <i>54</i> LPW
4ft	ETH-B10-320W-HV	320W	321.1W	49209 lm	153.2 LPW	49617 lm	154.4 LPW

<sup>\*\*\*</sup>Specifications and Dimensions subject to change without notice\*\*\*